

# **Lesson: 7 crazy internet fads!**

This is a quick, easy, English lesson plan that will inspire your students. It'll also give them opportunities to improve their speaking, listening, reading and writing skills. This lesson comes with a PDF of the lesson, and an audio file. Simply follow the lesson ideas

for a fantastic class that'll really motivate your students.

## 1 Warm-up

## **Questions**

Print off the questions in the **RESOURCE SECTION** (at the end of this document) for students to ask and answer in pairs, or write them up on the board. When they've finished, ask students to report back with any interesting information they found out about other students.



## 2 Lesson activities

Go through the activities for the lesson on the sheet **at the end of this document**: the Pre-reading, Reading I and Reading II activities. You could do this lesson as a *listening* activity. In order to do this, tell your students to turn over the sheet so they can't see the text as they do the exercises.

If your students' listening level is low, stop the recording after each paragraph and check their understanding.

After finishing that, and if you've done this as a listening activity (not a reading), let your students read the text as you play the recording again. This is good for developing their listening skills as they can see the connection between the written and spoken language.

## 3 Follow-up activities

#### Retell it!

Assign a paragraph (or two, etc.) to each student. Students have a minute or two to try to remember the text. When they're ready, students try to recount the information, using as much of the language as possible. Or, ask for volunteers to retell the, using as much of the original language as possible (or even by heart if they can).

## **Internet fad invention**


In pairs or small groups, or individually, students invent a new internet fad. Then, they prepare a short presentation on it, giving as much information on it as possible. This should include its name, why people should do it, what it involves, how to do it, when Learn Hot English Language Services <a href="https://www.learnhotenglish.com">www.learnhotenglish.com</a>



to do it, etc. When they're ready, ask for volunteers to give their presentations, explaining everything about the internet fad. Other students listen then ask or answer questions.

## **Dialogue**

In pairs, students write up notes for a dialogue between a reporter and someone involved in one of the internet fads from this lesson. Tell your students to make the dialogue as funny, silly or serious as they like. When they're ready, ask for volunteers to act out their dialogues (using notes, not reading it out word-for-word). Other students listen and vote on the best ones.



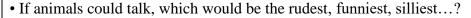


## **Resource Sheet – Questions**

Ask and answer the questions in pairs. When you've finished, report back to the class with any interesting information you found out about other students.


## "Crazy" questions

- What is the funniest name you've heard?
- What sport would be the funniest if the participants had to be drunk first?
- What movie would be improved if it was made into a musical?
- What is something that everyone looks stupid doing?
- What is something that is really popular now, but in
- 5 years everyone will be embarrassed by?



- What is the weirdest thing you've seen in someone else's home?
- What is the most embarrassing thing you have ever worn?
- What's the most ridiculous fact you know?
- What is the funniest joke you know by heart?
- What are the "unwritten rules" where you work?
- What's the best type of cheese? Why?
- What kind of cult would you like to start?
- What are some of the nicknames you have for friends, work colleagues, family members, customers, etc.?
- What's the weirdest thing a guest has done at your house?

Other?



Have you ever shared a photo or video of yourself online? What was it of? Who did you share it with? Why do you think people like sharing photos and videos of themselves online?

Exams This reading and listening activity will help prepare you for English exams such as PET and TOEFL.

## READ & LISTEN II

**⊕ TRACK 11:** ENGLISHMAN & NEW ZEALAND MAN



Answers on page 44

Pre-reading

involve? Make notes.

Reading I

Pre-reading task.

statement.

3 Reading II

Read the article again.

Then, write the name of an

1. In one photo, a man

frozen lake.

University.

Disney film.

2. It was created by

3. It was inspired by a

is in the middle of a

students at Newcastle

internet fad next to each

Read the article once to

Look at the titles of the internet

fads. What do you think they

compare your ideas from the

RAZY INTERNET FAI

ver heard of milking, planking or Lion Kinging? They're just three of the many internet fads that have been taking the web by storm. Each fad involves being filmed or photographed doing a specific act, then uploading the video to YouTube or the photo to Facebook (or another social network). Other internet users share the video or photo and the best ones go viral. Here are six of the most popular (and most ridiculous) online fads.

"Planking" first appeared in 2011. It involves being filmed or photographed while you're lying on top of an object (such as a car) or between two objects (such as two chairs). Famous planking shots include a picture of two Wisconsin teens who planked on top of a police car (they were arrested), and a 14-yearold Norwegian boy who planked on top of a dead shark (his father is a fisherman).

**Milking** 

"Milking" was created students created a viral video

5. It involves lying between two objects.

4. It's similar to "milking".

6. It's pretty revolting.

7. It takes place in a supermarket.

**Planking** 

in 2012 by students at Newcastle University in the UK. It involves standing in a public place and pouring an entire container of milk over your head. The of themselves "milking" in several public places, including a train station and the middle of a busy road.

### **Porting**

"Porting" is just like "milking", but instead of milk you pour a bottle of **port** over

your head. It was invented by a group of students at Durham University (also in the UK) in December 2012. "What could be better than pouring fortified wine over crisp, white shirts?" one of the students said. They uploaded a video of themselves porting in several places in Durham and it quickly went viral.

**Frosting** 

In November 2012, Colin Hickey from Montana (USA) created "frosting". This involves photographing yourself doing a summertime activity in the middle of winter. In one "frosting" photo that went viral, a mother and son are wearing their bathing suits while sitting on a beach towel in the snow. In another picture a man is lying on a lilo in the middle of a frozen lake.

### **Gallon Smashing**

"Gallon smashing" is another milk fad. Gallon smashers go into a supermarket and pick up a container of milk. Then, when nobody is watching, they smash the milk carton on the ground and collapse into the **puddle** of milk. Of course, an accomplice films the whole stunt. It's called "gallon smashing" because milk is sold in one-gallon containers in the United States.

## **Lion Kinging**

Remember the animated film the Lion King? There's a scene at the beginning when the lion Mufasa holds his new-born son Simba up in the air in order to present

him to the other animals. Well, this fad is all about being filmed while lifting your cat or dog into the air, just like Mufasa does in the movie.

### **Plumbking**

This fad is rather disgusting. To do it, you need to be filmed putting your head down a toilet bowl and then flushing it. Fun, eh?

So, what do you think the next internet fad will be? Maybe you should invent one yourself! 😊

### **VIDEO**

You Tube

Watch cat and dog owners re-enact the famous scene from The Lion King. Search YouTube for "lion kinging"

## **GLOSSARY**

an activity that's very popular for a short period of time

to take by storm ex

if something "takes the world by storm", it becomes very popular very quickly

to go viral e

if a video (for example) "goes viral", it becomes popular on the internet because people share it or tell their friends about it to pour vb

if you "pour" liquid out of a container, you let the liquid come out of the container often by holding the container at an angle

a type of strong, sweet red wine

crisp adj "crisp" cloth, material or paper is clean and has no creases (lines) in it a lilo n

a type of plastic bed that's filled with air. You can lie on it in the water

to pick up phr vb if you "pick something up", you take it in your hands

to smash v

to break into small pieces a puddle

a "puddle" of water (for example) is an area of it on the ground. "Puddles" often

appear after it rains a stunt n

an action that is designed to attract

attention or publicity a toilet bowl n

the part of the toilet that has water in it at the bottom

to flush vb

to press a button on a toilet so it fills with water and cleans the toilet